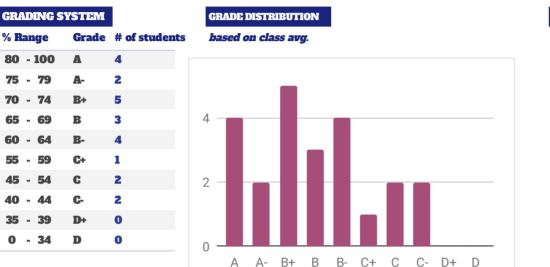
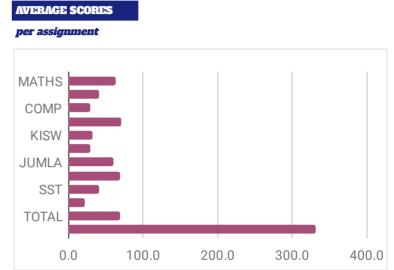
#### **JAMILO SCHOOL**

#### **CLASS SEVEN END - TERM III 4TH EXAMINATION DATA REPRESENTATION LOG**



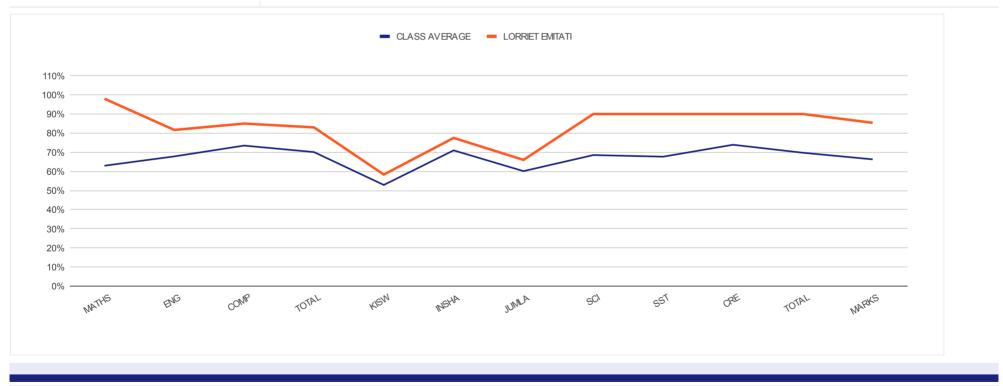


# LEVEL CLASS SEVEN 2021

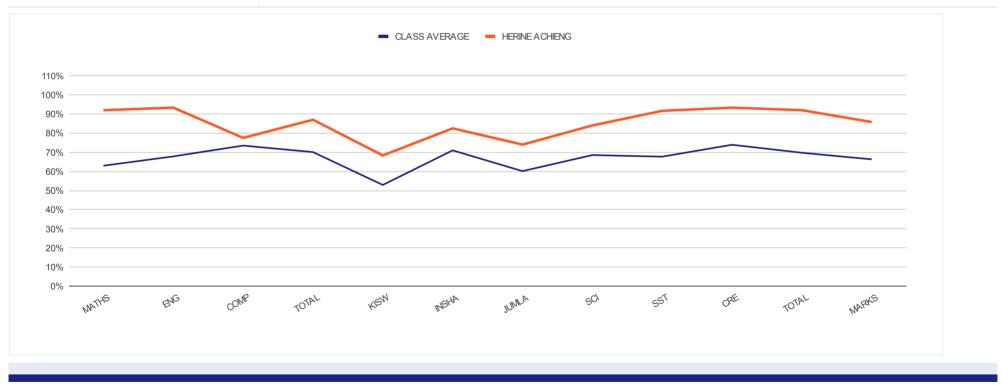
#### **COMPILED BY MR :ODUOR**

CLASS SEVEN RESULTS			KENYA PI	RIV/ATE	SCHOOL	S END -	TERM I	II 4TH	EXAMIN	ATION	RESUL	ГS	JAMIL	O SCHOO
<b>REGULAR PAPERS</b>	6	M	MATHS	ENG	COMP	TOTAL	KISW	INSHA	JUMLA	SCI	SST	CRE	TOTAL	MARKS
CLASS TEACHER MR JACOB	-40		100	60	40	100	60	40	100	100	60	30	100	500
CLASS AVERAGE	B	66%	63.0	40.7	29.4	70.1	31.7	28.4	60.1	68.5	40.6	22.2	69.7	331.4
1 HERINE ACHIENG	A	<b>86</b> %	92	56	31	87	41	33	74	84	55	28	92	429
2 LORRIET EMITATI	A	85%	<b>98</b>	49	34	83	35	31	66	90	54	27	90	427
<b>3 ROSEMARY ADHIAMBO</b>	A	<b>83</b> %	90	50	32	82	41	32	73	88	49	24	81	414
4 RAYLINE ALICE	A	82%	88	49	33	82	43	31	74	84	45	28	81	409
5 ASA BARACK	<b>A</b> -	<b>78</b> %	78	52	31	83	34	28	62	80	51	28	88	391
6 GODWIN BARACK	<b>A</b> -	75%	74	44	32	76	38	28	66	82	45	24	77	375
7 BARACK OBAMA	B+	74%	74	50	32	82	30	29	59	74	46	25	79	368
8 NIMROD OCHIENG	B+	<b>73</b> %	82	41	29	70	29	28	57	80	46	22	76	365
9 JOY ASHLEY	B+	<b>72%</b>	80	43	32	75	32	30	62	76	41	20	68	361
<b>10 AUSTINE OTIENO</b>	B+	71%	72	37	29	66	31	28	59	80	45	27	80	357
11 EVELYN AKOTH	B+	71%	70	44	32	76	42	31	73	64	41	24	72	355
12 CHRISPINE ODHIAMBO	В	<b>68</b> %	70	35	31	66	36	28	64	80	33	20	59	339
13 BETSY LINET	В	65%	68	42	30	72	32	28	60	64	37	17	60	324
14 ARSENE WILLIAMS	В	64%	34	44	26	70	35	29	64	80	41	26	74	322
15 ROSE MELLANIE	<b>B</b> -	<b>63</b> %	56	49	32	81	35	26	61	54	37	21	64	316
16 HENRY OMINO	<b>B</b> -	<b>62</b> %	54	32	30	62	32	29	61	62	44	18	69	308
17 BOB ROLLINCE	<b>B</b> -	60%	56	40	30	70	20	29	49	60	37	21	64	299
<b>18 MEDYATRIX AKINYI</b>	<b>B</b> -	<b>59%</b>	38	42	28	70	29	27	56	70	34	22	62	<b>296</b>
19 BILLY JOSPHAT	C+	56%	48	30	27	57	25	28	53	62	35	21	62	282
20 HILLARY ODHIAMBO	C	<b>48</b> %	32	23	22	45	32	25	57	50	32	20	58	242
21 JAVAN OTIENO	C	<b>45</b> %	26	29	26	55	25	26	51	42	27	19	51	225
22 QUINTER AKINYI	C-	44%	38	30	26	56	13	24	37	32	33	17	56	219
23 FIDEL CHRIS	C-	<b>40</b> %	30	25	21	46	20	25	45	38	26	11	41	200
SUMMATIONS			1448	936	676	1612	730	653	1383	1576	934	510	1604	7623
MEAN			ß			70.1			60.1	68.5			69.7	331.4
SUBJECT POSITION			4			1			5	3			2	2022
: CLASS TEACHER SIGN :		J	200	2	:	HEAD TEAC	CHER SIGN	<b>1</b> :	teg	2	CO	MPILED	BY : MR OI	DUOR

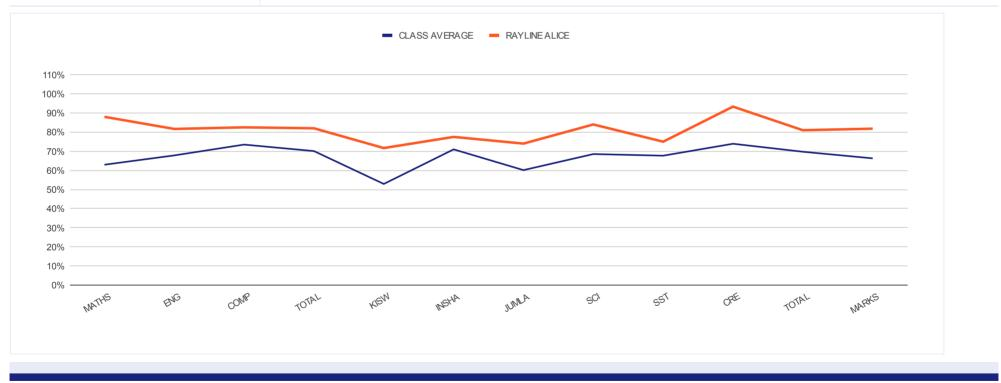
INDIVIDUAL REPORT	FOI	R			KENYA F	PRIVATE S	CHOOLS	END - TE	ERM III 4	ГН ЕХ	AMINA'	TION R	ESULTS	
LORRIET EMITATI														
								LEVEL :	CLASS SE	EVEN				
<b>REGULAR PAPERS</b>			MATHS	ENG	COMP	TOTAL	KISW	INSHA	JUMLA	SCI	SST	CRE	TOTAL	MARKS
CLASS AVERAGE	B	66%	<b>63%</b>	<b>68%</b>	73%	70%	<b>53%</b>	71%	60%	69%	<b>68</b> %	74%	70%	66%
LORRIET EMITATI	A	85%	<b>98%</b>	<b>82%</b>	85%	<b>83</b> %	<b>58%</b>	<b>78</b> %	66%	90%	90%	90%	90%	85%



INDIVIDUAL REPORT	r Foi	R			KENYA F	PRIVATE S	CHOOLS	END - TE	ERM III 47	ГН ЕХ	AMINA	FION R	ESULTS	
HERINE ACHIENG														
								LEVEL :	CLASS SE	EVEN				
<b>REGULAR PAPERS</b>			MATHS	ENG	COMP	TOTAL	KISW	INSHA	JUMLA	SCI	SST	CRE	TOTAL	MARKS
CLASS AVERAGE	B	66%	<b>63</b> %	<b>68%</b>	73%	70%	53%	71%	60%	69%	<b>68</b> %	74%	70%	66%
HERINE ACHIENG	A	86%	<b>92%</b>	93%	<b>78%</b>	<b>87</b> %	<b>68%</b>	<b>83</b> %	74%	84%	92%	93%	92%	86%



INDIVIDUAL REPOR	T FO	R			KENYA I	PRIVATE S	CHOOLS	END - TE	ERM III 4	ГН ЕХ	AMINA	TION R	ESULTS	
RAYLINE ALICE														
								LEVEL :	CLASS SE	EVEN				
<b>REGULAR PAPERS</b>			MATHS	ENG	COMP	TOTAL	KISW	INSHA	JUMLA	SCI	SST	CRE	TOTAL	MARKS
CLASS AVERAGE	B	66%	<b>63%</b>	<b>68%</b>	73%	70%	<b>53%</b>	71%	60%	69%	<b>68</b> %	74%	70%	66%
RAYLINE ALICE	A	82%	88%	82%	<b>83%</b>	<b>82%</b>	72%	<b>78</b> %	74%	84%	75%	93%	<b>81%</b>	<b>82</b> %



INDIVIDUAL REPORT FOR					KENYA I	PRIVATE S	CHOOLS	END - TE	ERM III 4	ГН ЕХ	AMINA	TION R	ESULTS	
<b>ROSEMARY ADHIAMBO</b>														
								LEVEL :	CLASS SI	EVEN				
<b>REGULAR PAPERS</b>			MATHS	ENG	COMP	TOTAL	KISW	INSHA	JUMLA	SCI	SST	CRE	TOTAL	MARKS
CLASS AVERAGE	B	66%	<b>63</b> %	<b>68%</b>	73%	70%	<b>53%</b>	71%	60%	69%	<b>68%</b>	74%	70%	66%
<b>ROSEMARY ADHIAMBO</b>	A	83%	90%	83%	80%	<b>82%</b>	<b>68</b> %	80%	73%	88%	<b>82%</b>	80%	<b>81%</b>	83%



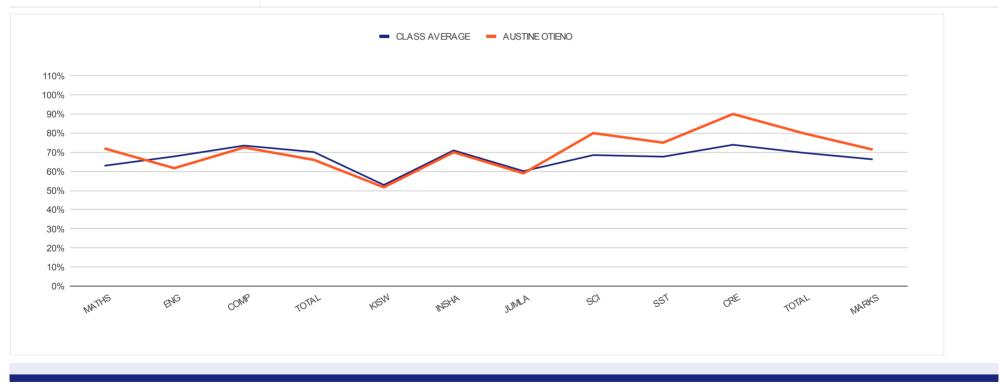
INDIVIDUAL REPOR	T FOR				KENYA P	PRIVATE S	CHOOLS	END - TE	ERM III 41	ГН ЕХ.	AMINA	FION R	ESULTS	
								LEVEL :	CLASS SE	EVEN				
<b>REGULAR PAPERS</b>			MATHS	ENG	COMP	TOTAL	KISW	INSHA	JUMLA	SCI	SST	CRE	TOTAL	MARKS
CLASS AVERAGE	B	66%	<b>63</b> %	<b>68</b> %	73%	70%	<b>53%</b>	71%	60%	<b>69%</b>	<b>68</b> %	74%	70%	66%
ASA BARACK	<b>A</b> - '	<b>78</b> %	<b>78</b> %	<b>87</b> %	<b>78</b> %	<b>83</b> %	57%	70%	<b>62%</b>	80%	85%	93%	88%	<b>78</b> %



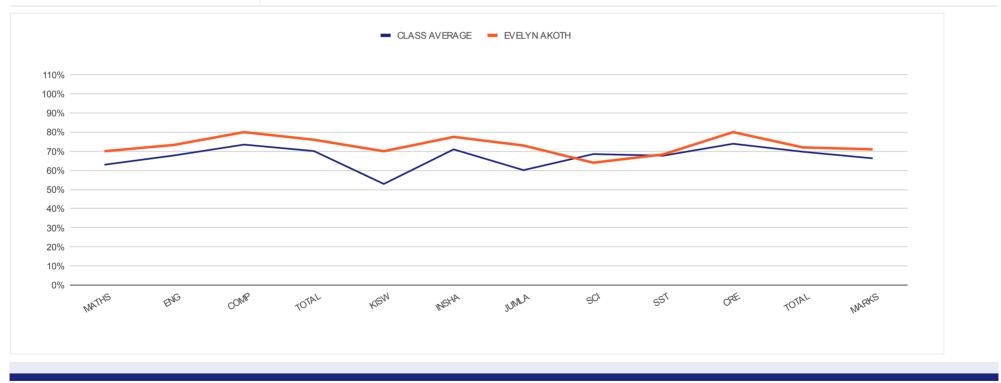
INDIVIDUAL REPORT	r for	ł			KENYA F	PRIVATE S	CHOOLS	END - TE	ERM III 47	ГН ЕХ	AMINA	TION R	ESULTS	
BARACK OBAMA								CLASS C	DF 2022					
								LEVEL :	CLASS SE	EVEN				
<b>REGULAR PAPERS</b>			MATHS	ENG	COMP	TOTAL	KISW	INSHA	JUMLA	SCI	SST	CRE	TOTAL	MARKS
CLASS AVERAGE	B	66%	<b>63</b> %	<b>68%</b>	73%	70%	<b>53%</b>	71%	60%	69%	<b>68</b> %	74%	70%	66%
BARACK OBAMA	B+	74%	74%	83%	80%	<b>82</b> %	50%	73%	59%	74%	77%	83%	79%	74%



INDIVIDUAL REPORT	r for			KENYA I	PRIVATE S	CHOOLS	END - TH	ERM III 4	ГН ЕХ	AMINA	TION R	ESULTS	
<b>AUSTINE OTIENO</b>													
							LEVEL :	CLASS SH	EVEN				
<b>REGULAR PAPERS</b>		MATHS	ENG	COMP	TOTAL	KISW	INSHA	JUMLA	SCI	SST	CRE	TOTAL	MARKS
CLASS AVERAGE	<b>B</b> 66	% <b>63</b> %	<b>68</b> %	73%	70%	<b>53%</b>	71%	60%	69%	<b>68%</b>	74%	70%	66%
<b>AUSTINE OTIENO</b>	<b>B+ 71</b> 9	% <b>72</b> %	<b>62%</b>	73%	66%	<b>52%</b>	70%	<b>59%</b>	80%	75%	90%	80%	71%



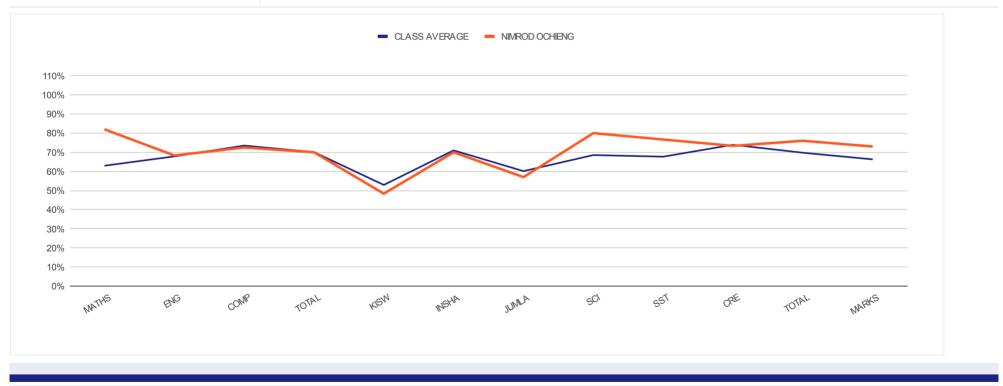
INDIVIDUAL REPOR	T FOR			KENYA I	PRIVATE S	CHOOLS	END - TE	ERM III 4	ГН ЕХ	AMINA	TION R	ESULTS	
EVELYN AKOTH													
							LEVEL :	CLASS SH	EVEN				
<b>REGULAR PAPERS</b>		MATHS	ENG	COMP	TOTAL	KISW	INSHA	JUMLA	SCI	SST	CRE	TOTAL	MARKS
CLASS AVERAGE	<b>B</b> 60	<b>63%</b>	<b>68</b> %	73%	70%	<b>53%</b>	71%	60%	69%	<b>68</b> %	74%	70%	66%
EVELYN AKOTH	<b>B+ 7</b> 1	% <b>70</b> %	73%	80%	76%	70%	<b>78%</b>	<b>73</b> %	64%	<b>68</b> %	80%	<b>72%</b>	71%



INDIVIDUAL REPORT	r foi	R			KENYA F	PRIVATE S	CHOOLS	END - TE	ERM III 47	ГН ЕХ	AMINA	TION R	ESULTS	
GODWIN BARACK														
								LEVEL :	CLASS SE	EVEN				
<b>REGULAR PAPERS</b>			MATHS	ENG	COMP	TOTAL	KISW	INSHA	JUMLA	SCI	SST	CRE	TOTAL	MARKS
CLASS AVERAGE	B	66%	<b>63%</b>	<b>68%</b>	73%	70%	<b>53%</b>	71%	60%	69%	<b>68</b> %	74%	70%	66%
<b>GODWIN BARACK</b>	A-	75%	74%	73%	80%	76%	<b>63%</b>	70%	66%	82%	75%	80%	77%	75%



INDIVIDUAL REPORT	FOR				KENYA P	RIVATE S	CHOOLS	END - TE	RM III 41	ГН ЕХ	AMINA	FION R	ESULTS	
NIMROD OCHIENG														A ( ) A .
								LEVEL :	CLASS SE	EVEN				
<b>REGULAR PAPERS</b>			MATHS	ENG	COMP	TOTAL	KISW	INSHA	JUMLA	SCI	SST	CRE	TOTAL	MARKS
CLASS AVERAGE	B	66%	63%	<b>68</b> %	73%	70%	53%	71%	60%	69%	<b>68</b> %	74%	70%	66%
NIMROD OCHIENG	B+ 1	73%	<b>82</b> %	<b>68%</b>	<b>73</b> %	70%	<b>48%</b>	70%	57%	80%	77%	73%	76%	<b>73</b> %



INDIVIDUAL REPOR JOY ASHLEY	T FOR			KENYA I	PRIVATE S	CHOOLS	END - TH	ERM III 47	ГН ЕХ	AMINA	TION R	ESULTS	
							LEVEL :	CLASS SH	EVEN				
<b>REGULAR PAPERS</b>		MATHS	ENG	COMP	TOTAL	KISW	INSHA	JUMLA	SCI	SST	CRE	TOTAL	MARKS
CLASS AVERAGE	<b>B</b> 66	% 63%	<b>68</b> %	<b>73</b> %	70%	<b>53</b> %	71%	60%	69%	<b>68</b> %	74%	70%	66%
JOY ASHLEY	<b>B</b> + 72	% <b>80</b> %	72%	80%	75%	<b>53%</b>	75%	<b>62%</b>	76%	<b>68%</b>	67%	<b>68%</b>	<b>72</b> %



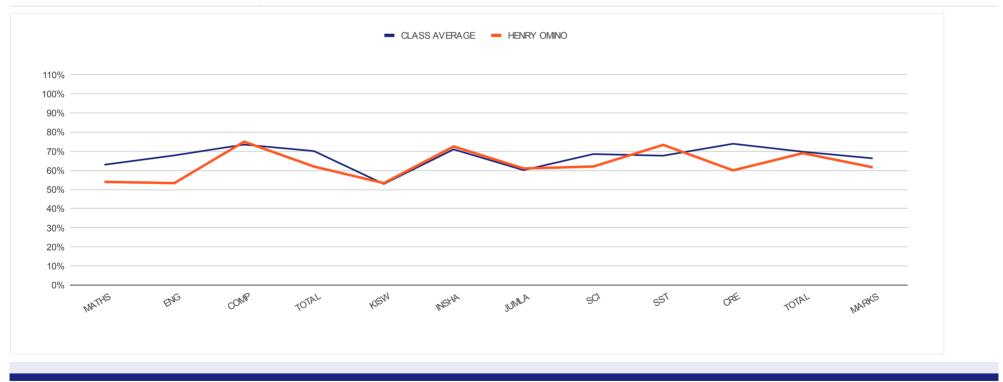
INDIVIDUAL REPORT	FO	R			KENYA P	PRIVATE S	CHOOLS	END - TE	ERM III 4	ГН ЕХ	AMINA	TION R	ESULTS	
<b>ARSENE WILLIAMS</b>														
								LEVEL :	CLASS SH	EVEN				
<b>REGULAR PAPERS</b>			MATHS	ENG	COMP	TOTAL	KISW	INSHA	JUMLA	SCI	SST	CRE	TOTAL	MARKS
CLASS AVERAGE	B	66%	<b>63</b> %	68%	73%	70%	<b>53%</b>	71%	60%	<b>69</b> %	<b>68</b> %	74%	70%	66%
ARSENE WILLIAMS	B	64%	34%	73%	65%	70%	<b>58%</b>	73%	64%	80%	<b>68%</b>	<b>87</b> %	74%	64%



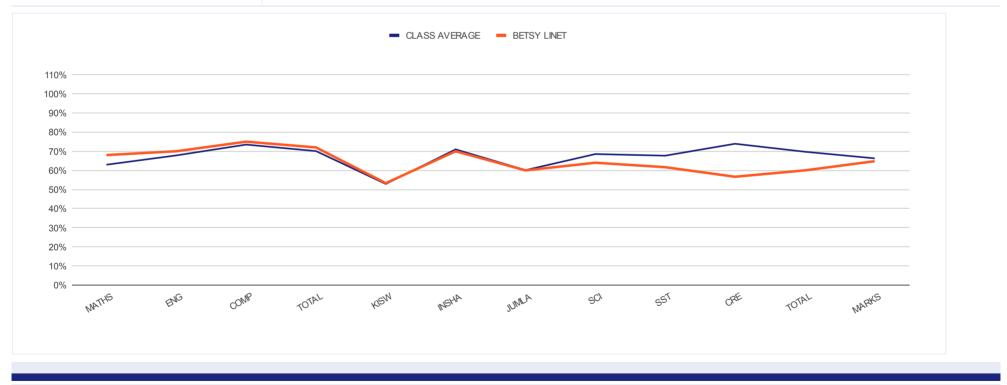
INDIVIDUAL REPORT FOI CHRISPINE ODHIAMBO	R				KENYA I	PRIVATE S	CHOOLS	END - TH	ERM III 4	ГН ЕХ	AMINA	TION R	ESULTS	
								LEVEL :	CLASS SI	EVEN				
<b>REGULAR PAPERS</b>			MATHS	ENG	COMP	TOTAL	KISW	INSHA	JUMLA	SCI	SST	CRE	TOTAL	MARKS
CLASS AVERAGE	B	66%	<b>63</b> %	<b>68%</b>	73%	70%	<b>53%</b>	71%	60%	69%	<b>68%</b>	74%	70%	66%
CHRISPINE ODHIAMBO	B	68%	70%	58%	<b>78%</b>	66%	60%	70%	64%	80%	55%	67%	59%	68%



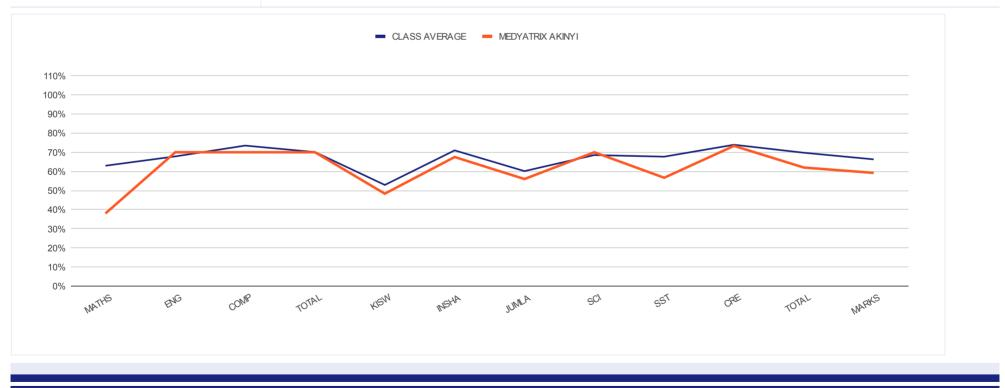
INDIVIDUAL REPOR	T FOI	R			KENYA F	PRIVATE S	CHOOLS	END - TE	ERM III 47	ГН ЕХ	AMINA	TION R	ESULTS	
HENRY OMINO														
								LEVEL :	CLASS SH	EVEN				
<b>REGULAR PAPERS</b>			MATHS	ENG	COMP	TOTAL	KISW	INSHA	JUMLA	SCI	SST	CRE	TOTAL	MARKS
CLASS AVERAGE	B	66%	<b>63%</b>	<b>68%</b>	73%	70%	<b>53%</b>	71%	60%	69%	<b>68</b> %	74%	70%	66%
HENRY OMINO	B-	<b>62%</b>	<b>54%</b>	53%	75%	<b>62%</b>	<b>53%</b>	73%	61%	<b>62%</b>	73%	60%	<b>69%</b>	<b>62</b> %



INDIVIDUAL REPOR	T FO	R			KENYA I	PRIVATE S	CHOOLS	END - TE	ERM III 4	ГН ЕХ	AMINA	TION R	ESULTS	
BETSY LINET														
								LEVEL :	CLASS SH	EVEN				
<b>REGULAR PAPERS</b>			MATHS	ENG	COMP	TOTAL	KISW	INSHA	JUMLA	SCI	SST	CRE	TOTAL	MARKS
CLASS AVERAGE	B	66%	<b>63%</b>	<b>68%</b>	73%	70%	<b>53%</b>	71%	60%	69%	<b>68</b> %	74%	70%	66%
BETSY LINET	B	65%	<b>68%</b>	70%	75%	<b>72%</b>	53%	<b>70%</b>	60%	64%	<b>62%</b>	57%	60%	<b>65%</b>



INDIVIDUAL REPORT MEDYATRIX AKINYI	FOI	R			KENYA F	PRIVATE S	CHOOLS	END - TE	ERM III 47	ГН ЕХ	AMINA	TION R	ESULTS	
								LEVEL :	CLASS SH	EVEN				
<b>REGULAR PAPERS</b>			MATHS	ENG	COMP	TOTAL	KISW	INSHA	JUMLA	SCI	SST	CRE	TOTAL	MARKS
<b>CLASS AVERAGE</b>	B	66%	<b>63</b> %	<b>68</b> %	73%	70%	<b>53%</b>	71%	60%	69%	68%	74%	70%	66%
MEDYATRIX AKINYI	B-	<b>59%</b>	38%	70%	<b>70</b> %	70%	<b>48</b> %	<b>68%</b>	<b>56%</b>	70%	57%	73%	<b>62%</b>	<b>59%</b>



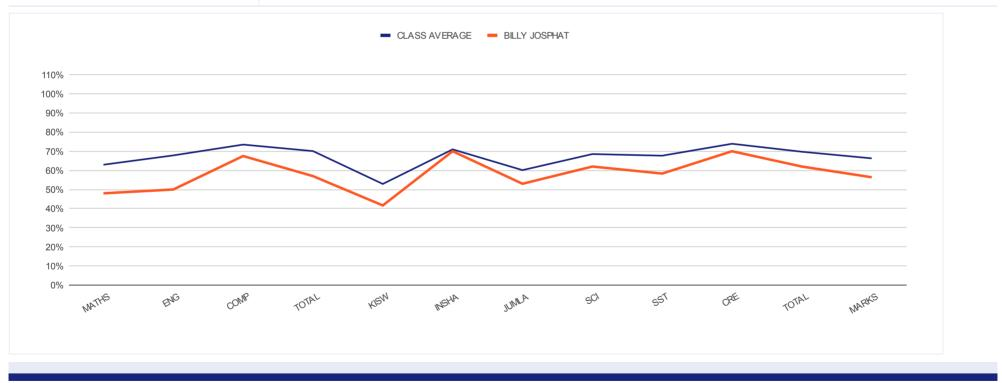
INDIVIDUAL REPOR	r fo	R			KENYA F	PRIVATE S	CHOOLS	END - TE	ERM III 47	ГН ЕХ	AMINA	TION R	ESULTS	
<b>ROSE MELLANIE</b>														
								LEVEL :	CLASS SE	EVEN				
<b>REGULAR PAPERS</b>			MATHS	ENG	COMP	TOTAL	KISW	INSHA	JUMLA	SCI	SST	CRE	TOTAL	MARKS
CLASS AVERAGE	B	66%	<b>63%</b>	68%	73%	70%	<b>53%</b>	71%	60%	69%	<b>68</b> %	74%	70%	66%
ROSE MELLANIE	B-	63%	<b>56%</b>	<b>82%</b>	80%	<b>81</b> %	<b>58%</b>	<b>65%</b>	61%	54%	<b>62%</b>	70%	64%	<b>63%</b>



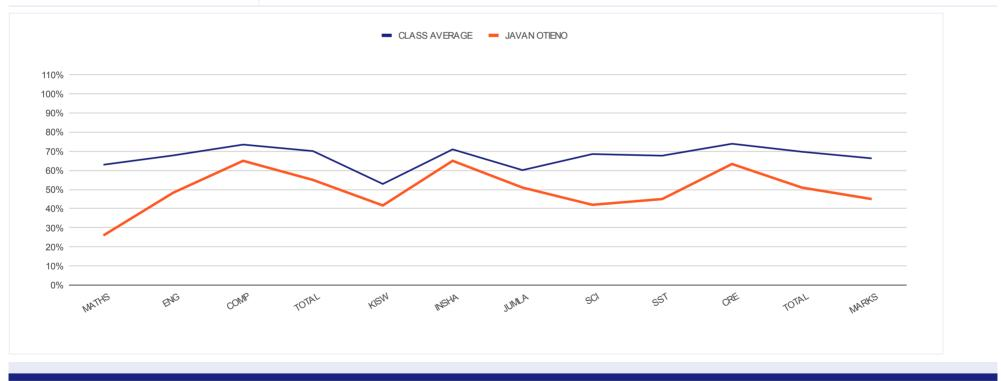
INDIVIDUAL REPOR	T FOI	R			KENYA P	PRIVATE S	CHOOLS	END - TH	ERM III 4	ГН ЕХ	AMINA	TION R	ESULTS	
<b>BOB ROLLINCE</b>														
								LEVEL :	CLASS SE	EVEN				
<b>REGULAR PAPERS</b>			MATHS	ENG	COMP	TOTAL	KISW	INSHA	JUMLA	SCI	SST	CRE	TOTAL	MARKS
CLASS AVERAGE	B	66%	<b>63%</b>	<b>68%</b>	73%	70%	<b>53%</b>	<b>71%</b>	60%	69%	<b>68</b> %	74%	70%	66%
<b>BOB ROLLINCE</b>	B-	60%	<b>56%</b>	67%	75%	70%	33%	<b>73</b> %	<b>49%</b>	60%	<b>62</b> %	70%	64%	60%



INDIVIDUAL REPOR	T FOR				KENYA F	PRIVATE S	CHOOLS	END - TE	ERM III 47	ГН ЕХ	AMINA	FION R	ESULTS	
<b>BILLY JOSPHAT</b>														
								LEVEL :	CLASS SE	VEN				
<b>REGULAR PAPERS</b>			MATHS	ENG	COMP	TOTAL	KISW	INSHA	JUMLA	SCI	SST	CRE	TOTAL	MARKS
CLASS AVERAGE	B	66%	63%	<b>68%</b>	73%	70%	53%	71%	60%	69%	<b>68</b> %	74%	70%	66%
<b>BILLY JOSPHAT</b>	C+	56%	<b>48</b> %	50%	<b>68%</b>	57%	<b>42%</b>	70%	53%	<b>62%</b>	<b>58%</b>	70%	<b>62%</b>	56%




INDIVIDUAL REPOR	T FO	R			KENYA I	PRIVATE S	CHOOLS	END - TE	ERM III 47	ГН ЕХ	AMINA	TION R	ESULTS	
JAVAN OTIENO														
								LEVEL :	CLASS SE	EVEN				
<b>REGULAR PAPERS</b>			MATHS	ENG	COMP	TOTAL	KISW	INSHA	JUMLA	SCI	SST	CRE	TOTAL	MARKS
CLASS AVERAGE	B	66%	<b>63%</b>	<b>68%</b>	73%	70%	<b>53%</b>	71%	60%	69%	<b>68</b> %	74%	70%	66%
JAVAN OTIENO	C	45%	<b>26%</b>	<b>48%</b>	65%	55%	<b>42%</b>	65%	51%	42%	45%	<b>63</b> %	51%	<b>45%</b>



<b>INDIVIDUAL REPORT FOR</b>		KENYA P	PRIVATE SC	CHOOLS	END - TE	RM III 47	ГН ЕХ	AMINA	FION R	ESULTS	
HILLARY ODHIAMBO											A ( 👌 ) 🐴
					LEVEL :	CLASS SE	EVEN				
<b>REGULAR PAPERS</b>	MATHS E	ING COMP	TOTAL	KISW	INSHA	JUMLA	SCI	SST	CRE	TOTAL	MARKS
CLASS AVERAGE B 66%	6 <b>3%</b> 6	<b>58% 73%</b>	70%	53%	71%	60%	<b>69</b> %	68%	74%	70%	66%
HILLARY ODHIAMBO C 48%	3 <b>32% 3</b>	8% 55%	45%	53%	63%	57%	50%	53%	67%	<b>58%</b>	<b>48</b> %



INDIVIDUAL REPORT	FOI	R			KENYA F	PRIVATE S	CHOOLS	END - TE	ERM III 4	ГН ЕХ	AMINA'	TION R	ESULTS	
LORRIET EMITATI														
								LEVEL :	CLASS SE	EVEN				
<b>REGULAR PAPERS</b>			MATHS	ENG	COMP	TOTAL	KISW	INSHA	JUMLA	SCI	SST	CRE	TOTAL	MARKS
CLASS AVERAGE	B	66%	<b>63%</b>	<b>68%</b>	73%	70%	<b>53%</b>	71%	60%	69%	<b>68</b> %	74%	70%	66%
LORRIET EMITATI	A	85%	<b>98%</b>	<b>82%</b>	<b>85%</b>	<b>83</b> %	<b>58%</b>	<b>78</b> %	66%	90%	90%	90%	90%	85%



INDIVIDUAL REPORT	r Foi	R			KENYA F	PRIVATE S	CHOOLS	END - TE	ERM III 47	ГН ЕХ	AMINA	TION R	ESULTS	
QUINTER AKINYI														
								LEVEL :	CLASS SE	EVEN				
<b>REGULAR PAPERS</b>			MATHS	ENG	COMP	TOTAL	KISW	INSHA	JUMLA	SCI	SST	CRE	TOTAL	MARKS
CLASS AVERAGE	B	66%	<b>63%</b>	68%	73%	70%	<b>53%</b>	71%	60%	69%	<b>68</b> %	74%	70%	66%
QUINTER AKINYI	C-	44%	38%	50%	65%	56%	22%	60%	37%	32%	55%	57%	56%	44%

